

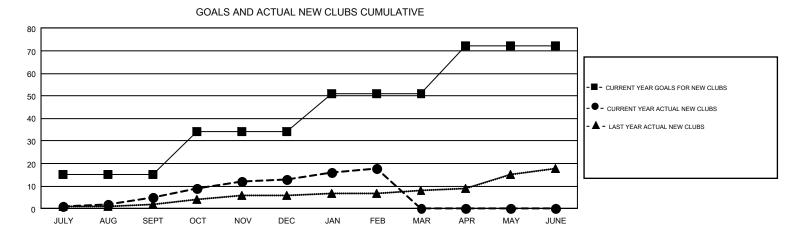
GMT MONTHLY MEMBERSHIP PROGRESS REPORT

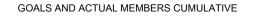
GMT Constitutional Area 1, Group F

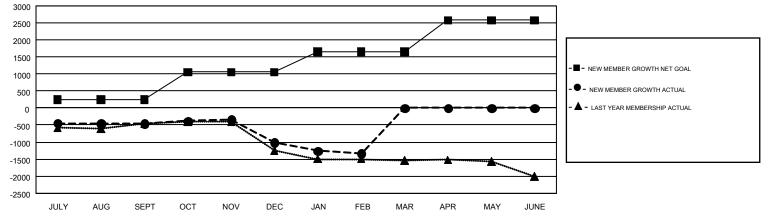
GMT: HAL GRIFFIN

REPORT DOES NOT INCLUDE CLUBS IN UNDISTRICTED AREAS.

Clubs				Members				
RESULTS FOR 2016-2017				RESULTS FOR 2016-2017				
QUARTER	NEW CLUB GOAL	NEW CLUBS	DROPPED CLUBS	QUARTER	NEW MEMBER GROWTH NET GOAL (not reinstated or transfers)	NEW MEMBER GROWTH ACTUAL (not reinstated or transfers)	DROPPED MEMBERS ACTUAL (including transfers)	
JULY/AUG/SEPT	15	5	17	JULY/AUG/SEPT	249	1,470	1,926	
OCT/NOV/DEC	19	8	21	OCT/NOV/DEC	810	1,282	1,837	
JAN/FEB/MAR	17	5	4	JAN/FEB/MAR	595	1,030	1,350	
APR/MAY/JUNE	21	0	0	APR/MAY/JUNE	928	0	0	







DROPPED CLUBS: 42		955 CLUBS OF 1,682 ADDED 1 OR MORE NEW MEMBERS	GENDER DISTRIBUTION		
			MALE	31,132 (68.49%)	
			FEMALE	14,321 (31.51%)	
DROPPED MEMBERS					
DECEASED	389	CLICK HERE FOR CUMULATIVE	TOTAL FAMILY UNIT MEMBERS		7,001
CLUB CANCELLED 333 OTHER 4,391		MEMBERSHIP DATA	FAMILY MEMBERS PAYING HALF DUES		0.500
					3,583
TOTAL	5,113				